

Warehouse Management Solution

User Guide

Ver 1.0

WE Excel Software Pvt. Ltd Netsmartz House, Plot No. 10, 4th Floor, Rajiv Gandhi Chandigarh Technology Park, Chandigarh-160101. Contact No: +91-172-437-3388 https://www.weexcel.in



Website URL: <u>http://cwcwms.com</u>

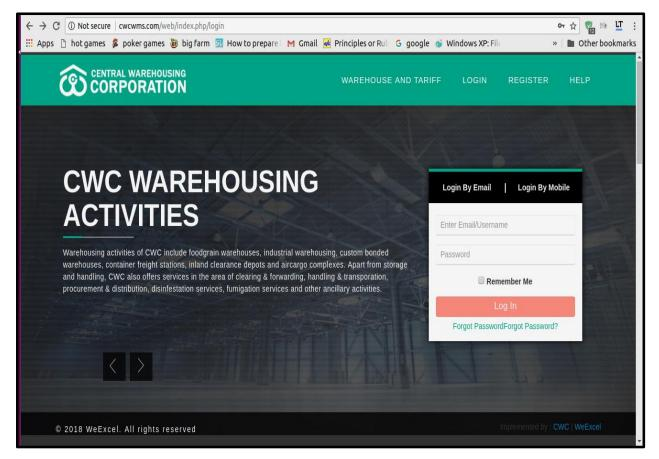


Figure (a)

WAREHOUSE AND TARIFF:

a) Click on link WAREHOUSE AND TARIFF . It will Redirect To Warehouse

and tariff page.

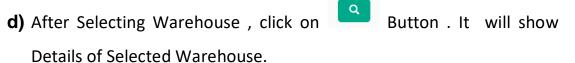


← → C ① N	lot secure cwc.weexceldem	no.com/web/index.php/capacit	y/default	, , ,			· · · · · · · · · · · · · · · · · · ·	 ⊶ ☆) 🔛 🕒			
(ATION		WAR	EHOUSE AND	TARIFF LO	ogin registei	r help				
	WAREHOUSE AND TARIFF											
	SEARCH WAREHOUSES \sim											
	Select State for Waterhouses ψ Select State Search Bar											
WAREHOUSE DETAILS												
# Warehous	warehouse Details	Concern Regional Office	Capacity (MT.)	Area(Sq.Mtr.)	Vacant (MT.)	Vacant(Sq.Mtr.)	Open Space (Sq.Mtr.)	Facilities Available	Tariff			
No results four	ıd.											
	BOOK NOW! Activate Windows											
				igure (1)							
				/AREHOUSES or Warehouses ରି	5			2				
	Select State		Search Bar				٩					

- **b) SELECT STATE** Dropdown Menu It Enable User to Search and Select the state for Warehouse.
- c) SEARCH BAR Dropdown It facilitate User for Smart Search , it will show all Warehouse name written as like "C%". It would show all Warehouse Name Starting with C



		(Select St	ate for Wareho	ouses 🧟				
	Select State	•	s					٩	
	Search								
	Select All	Deselect All	WAF	REHOUSE DE TA	ILS				
Showing 1-7 of	ANDAMAN NICOBAR ISLAND)	<u> </u>						A
# Warehou:	ANDHRA PRADESH		al Office	Capacity (MT.)	Area(Sq.Mtr.)	Vacant (MT.)	Vacant(Sq.Mtr.)	Open Space (Sq.Mtr.)	Facilities A
	ARUNACHAL PRADESH								
	ASSAM								
	CHANDIGARH								
	CHHATTISGARH								
	DADRA AND NAGAR HAVELI								
	DAMAN AND DIU								
	DELHI								
	GOA								
	GUJARAT HARYANA								
	HIMACHAL								
	JAMMU AND KASHMIR								
	JHARKHAND								
4	KARNATAKA								Þ
	KERALA			BOOK NOW				Activate Windows	
								Go to Settings to activat	e Windows
		г	iour	(1 1)					
		F	igure	e (1.1)					



e) User can Book Warehouse according to facilities & Tariff Availability,





WAREHOUSE DETAILS										
Narehouse Details	Concern Regional Office	Capacity (MT.)	Area(Sq.Mtr.)	Vacant (MT.)	Vacant(Sq.Mtr.)	Open Space (Sq.Mtr.)	Facilities Available	Tariff		
address : NA, NA :mail : contact :	RO AHMEDABAD, MAHALAXMI CHAR RASTA, OPP.UNNATI VIDYALAYA, PALADI,, 079-26581989	18262.0872	10183.32	18262.0872	10183.32	0	General, Dedicated	View Tariff		
ddress : NA, NA imail : contact :	RO AHMEDABAD, MAHALAXMI CHAR RASTA, OPP.UNNATI VIDYALAYA, PALADI, 079-26581989	4820.01373	2687.74	4820.01373	2687.74	0	General, Dedicated	View Tariff		
Address : NA, NA Email : Contact :	RO AHMEDABAD, MAHALAXMI CHAR RASTA, OPP.UNNATI VIDYALAYA, PALADI,	16650.05987	9284.42	16650.05987	9284.42	0	General, Dedicated	View Tariff		



- Figure (1.2)
- f) After Clicking On Book Now Button, Page will Redirected to User Registration Page.

OUSING				
	LOGIN-EMAIL	l	LOGIN-MOBILE	
WAI	ENTER-EMAIL-USERNA	ME		RIFF
	PASSWORD			
	- F	REMEMBE	R-ME	
		Log In		
ND, ANDHRA PRA	Forgot Password?	N	ot a Member? Register Now.	


g) User Will login or Create Account on clicking on "Register Now"

2) **REGISTRATIONS:**

- a) USER CAN REGISTER AS
 - i) FARMER.
 - ii) FCI
 - iii) FERTILIZER COMPANY
 - iv) PSU
 - v) CO-OPERATIVES SOCIETY



- vi) AUTONOMOUS BODY
- vii) INDIVIDUAL
- viii) OTHER
 - ix) GOV
 - x) PRIVATE





3) **REGISTRATION PROCESS**

STEP 1: <u>REGISTRATION AS A FARMER</u>

1	2	3
Registration	Upload Documents	Manage Contacts
EGISTRATION OF FARMER		
Contact Person Name*	Email	Mobile Number*
Contact Person Name	Email	Mobile Number
Contact Person Name	Address *	Mobile Number State *
User ID*	Address *	State *

Figure (2.1)

- Farmer is requested to fill all Mandatory Details given on screen
- Details Are :
 - 1) Contact Name:
 - 2) Farmer Email:
 - 3) Farmer Mobile No:
 - 4) User Id:
 - 5) Address:
 - 6) State:
 - 7) City:
 - 8) Pan No



• After clicking On NEXT Button, OTP Will send to Registered Mobile No And Email Address.

	RIFY YOUR MOBILE NUMBER BY ENTER	ING OTP.	HELP
me / Registration Enter Otp	Verify	send Otp Resend OTP	
Registration	Upload Documents	Manage Contacts	
REGISTRATION OF FARMER			
Contact Person Name*	Farmer Email *	Farmer Mobile Number*	
andad	anshuman@gmail.com	9646070011	
User Name*	Address *	State *	
adada	adad	JHARKHAND	•
L8 WeExcel. All rights reserved			CWC WeExcel
	Figure	2 (2.2)	
Enter OTP N	Number and click	on Verify	button to Verify User
Mobile No		,	7
	P Not Received C	lick on Resend O	TP Button
Res	end Otp Resend OTP		

STEP 2: UPLOAD DOCUMENTS



1	2		
Registration	Upload Documents	3	Manage Contacts
IPLOAD REQUIRED D	OCUMENTS		
ADHAR CARD	▼ Choose File	• Upload	
РНОТО	▼ Choose File	• Upload	
SIGNATURE	▼ Choose File	• Upload	
			Save and cont

Figure (2.3)

• Star Fields are Mandatory to be filled

ADHAR CARD	•	Choose File	🛈 Upload	•
РНОТО	•	Choose File	① Upload	ł
SIGNATURE	•	Choose File	• Upload	•

Figure (2.4)

• User is Required to Upload all Scanned Documents By clicking on Button.

① Upload



After Uploading All Required Documents,Click On
 Button .It
 will Redirected To Profile Page

STEP 3: PROFILE PAGE

							1 we	ELCOME WEEXCEL -	
A	Dashboard		E						
=	Space Reservation	~	Space Re	served		Receipts		Outstan	ding Payment
B	Deposit Application Form	~	GENERAL :	181.22 (sq.m)	Total Receipts			Outstandig Amount	
6	Delivery Order	~		181.22 (sq.m)	Total Renewal Receipts		0		
1	Outstanding	~	More in	fo ᄋ		More info 😏		м	ore info 🕤
0	Help								



- 1) Profile Page Dashboard Enable User to View
 - a) Space Reserved Request
 - b) Recipts
 - c) Outstanding Payment
- 2) User Dashboard Contain Four Hyperlink Link On Top Of Menu Bar

CORPORATION & WELCOME WEEXCEL+

- Figure (2.6)
- a) WELCOME (Name of depositor)
- 1. WELCOME FARMER(Name of depositor-Weexcel)
 - a. Update Profile
 - b. Daf/Do Verifications



- c. Change Password
- d. Logout

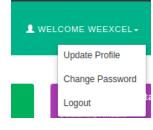


Figure (2.7)

STEP 4 : LOGIN PAGE

- User Who is Already Registered Can login By Email OR By Mobile on <u>http://cwcwms.com</u>
 - 1) By Email:
 - a) Enter Registered email id , Password and Login to Continue
 - b) Click on Forgot Password, if User Forget Login credential
 - i) Forgot dialog box will Appear , Enter registered email id
 - ii) Reset password Link will be mailed to your Email id



_	Login By Email Login By Mobile
	Enter Email/Username
	Password
	Remember Me
ШZ:	Log In
	Forgot PasswordForgot Password?

Figure (2.10)

2) By Mobile:

- a) Enter Registered Mobile No:
- b) OTP will be Sent to Registered Number , Enter OTP into the

Textbox and Login to continue.

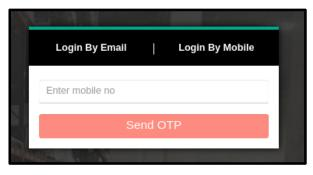


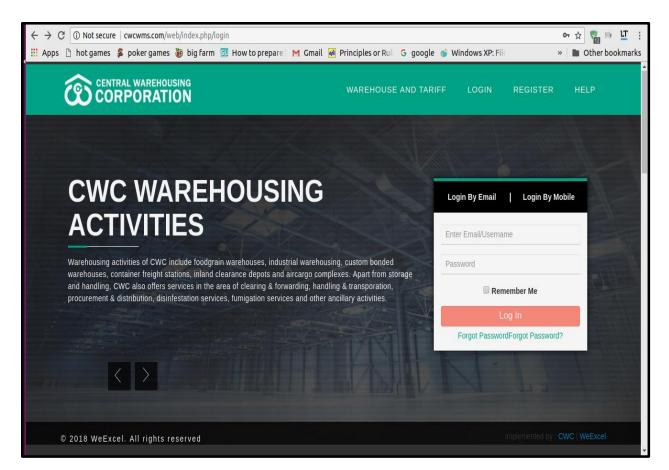
Figure (2.11)

Note: Without Verification of mobile Number, user Would not get OTP

PART-2 - How to Get Started on WMS for the Officials of CWC

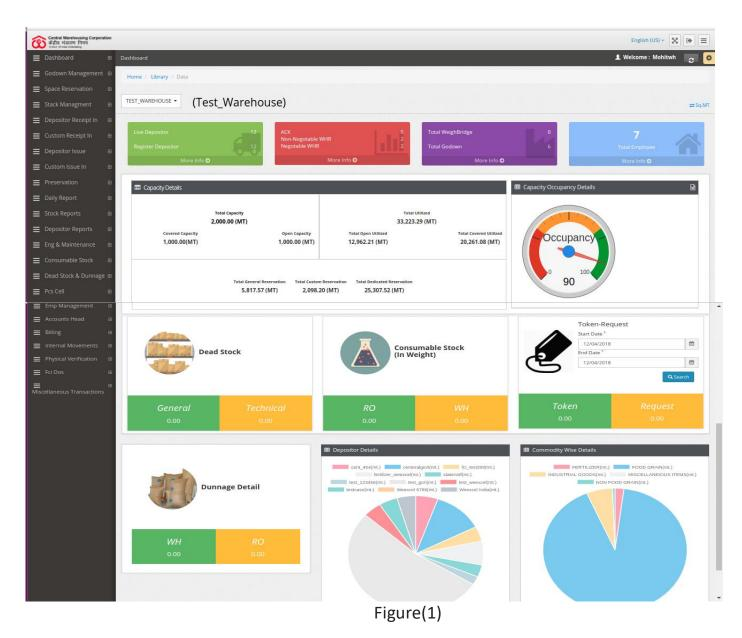
Website URL: <u>http://cwcwms.com</u>





Warehouse manager will login with Username and Password and it redirect to warehouse dashboard.





1) WAREHOUSE MANAGER DASHBOARD

a) Dashboard Login credential will Be provided to WHR from Ro/Admin

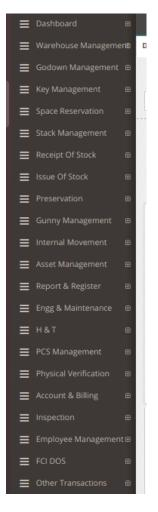
of the Portal

b) WHR has authority to Create an account for Application Depositor Request at Backend.

2) MENU BAR



- a) This menu option is used to manage menu of the home page.
- b) Menu type dropdown is used for specify whether this menu is clickable or non –clickable.
- c) Menu bar contains various list which can be Viewed by WHR.

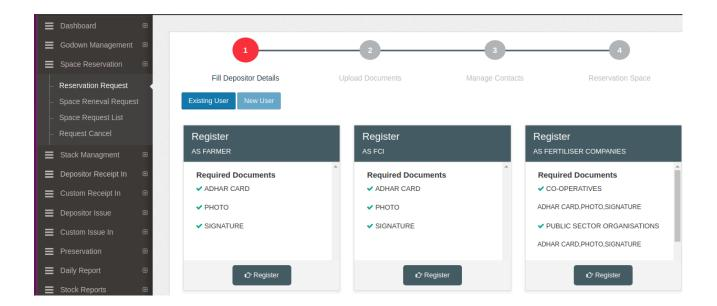


Figure()

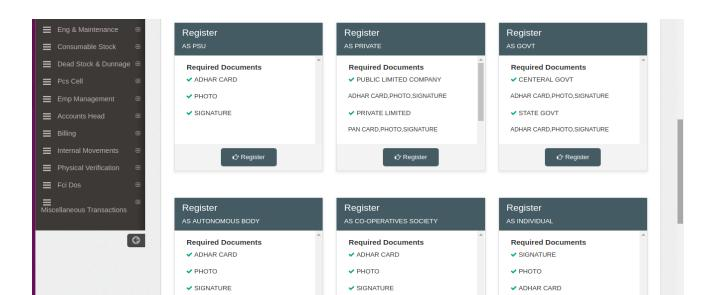
- 3) Space Reservation:
 - a) WHM has Backend Authority to Create Space reservation for New depositor Request.



b) On clicking Reservation Request , Dashboard will display to Create or Register user as:



- i) Register as Private:
- 4) Registered Depositor







Figure(3)

- a) WHR can view total no of Registered depositor on Dashboard
- b) On clicking on registered depositor, it will show full fledge Details of depositors and WHM can Take print of reports

🗷 Rep	OFTS > Depositor Detail			< <back< th=""></back<>
		केंद्रीय भंडारण A Govt. Of India Undertai	king	
Sr.No	Туре	Depositor I	Account No	Reserved Area(Sq.Mt)
1	PROPRIETOR FIRM	Abc Pharma	2018/000028	100
2	CENTERAL GOVT	Centeralgovt	2018/000002	27.88
3	CENTERAL GOVT	Cent_454	2018/000036	14656
4	FCI	Fci_test209	2018/000035	44.61
5	PSU	Fertilizer_weexcel	2018/000015	300
6	INDIVIDUAL	Karmvir	2018/000038	2.79
7	STATE GOVT	PSWC	2018/000020	139.41
8	CENTERAL GOVT	Statenotf	2018/000034	900
9	FARMER	Testcase	NULL	16.73
10	PRIVATE LIMITED	Test_123456	2018/000021	1101.39

Figure(3.1)

5) WHR RECEIPTS:





Figure(4)

- a) ACK: Acknowledge receipt are issued to government user.
- b) Non-negotiable WHR : Receipt are issued to Private/Individual party.
- c) Negotiable WHR: Receipt are Issued to WRD approved Companies eg FCI.

Note: Total of 1 Receipt is issued at end of Day .

6) TOTAL WEIGHBRIDGE & TOTAL GODOWN



Figure(5)

a) WHM Can view Details in Gridview Table by clicking on total

WeighBridge link

	Central Warehousing Corporation केंद्रीय भंडारण निगम A Govt. Of India Undertaking										
			Weigh-Bridge [Detail							
Sr.No	Weighbridge Name	Code	Capacity	Installation Year	Group	Owner Type					

Figure(5.1)

b) Total Godown Shows detail of Total Godown present in specified

area

- i) Click on View details.
- ii) WHM can view registered details of godown having area,Owner Type etc.





Figure(5.2)

Central Warehousing Corporation केंद्रीय भंडारण निगम A Govt. Of India Undertaking									
Godown Register Detail									
TEST_WAREHOUSE F/CD/02									
Sr. No	Name	Owner Type	Shed Type	Area	Capacity	Utilized Capacity	Utilization		
1	TEST_GODOWN	OWN	COVERED	6,000.00	10,760.00	26.83	0.25		

Figure(5.3)

7) TOTAL EMPLOYEE:



Figure(6)

- a) WHM can View Total no of Employee working in his Area.
- b) By clicking on Total Employee link, WHM can view Full Fledge Details of Each Employee.



Central Warehousing Corporation केंद्रीय भंडारण निगम A Govt. of India Undertaking									
			Employee Detail						
Sr.No	Employee Name	Employee Code	Employee Email	Service Type	Designation	Contact Number	Employee Address		
1	TEST WH	123456	Test_wh@Gmail.Com	REGULAR	SR. ASS. MANAGER	TEST WH	Delhi		
2	TEST GATE KEEPER	865426	Test_gatekeeper@Gmail.Com	REGULAR	Senior Assistant Manager (General)	TEST GATE KEEPER	Delhi		
3	WEIGHMENT TEST	963	Weighment_incharge_test_warehouse@Gmail.Com	REGULAR	Jr. Superintendent	WEIGHMENT TEST	Ghg		
4	QUALITY TEST	896	Quality_inspector_test_warehouse@Gmail.Com	REGULAR	SR. ASS. MANAGER	QUALITY TEST	Gfhg		
5	GODOWN INCHARGE TEST	963	Godown_incharge_test_warehouse@Gmail.Com	REGULAR	JUNIOR SUPT	GODOWN INCHARGE TEST	Fgf		
6	GATEKEEPER	855	Gatekeeper_incharge_test_warehouse@Gmail.Com	REGULAR		GATEKEEPER	Gdfd		

Figure(6.1)

8) Capacity Details: It allow WHM to View summarized Data of Warehouse

Capacity Details Total Ca 2,000.00 Covered Capacity 1,000.00(MT)		Utilized 29 (MT) Total Covered Utilized 20,261.08 (MT)	■ Capacity Occupancy Details	
Total Genera 5,817.5	n Reservation Total Dedicated 20 (MT) 25,307.5		90 ¹⁰⁰	

Figure()

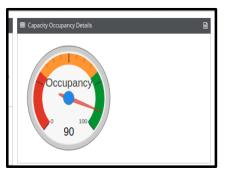
- a) Gridview Shows
 - i) Total capacity -Covered capacity & Open capacity
 - ii) Total utilised- Total Open Utilized & Total covered Utilized
 - iii) Total general reservation
 - iv) Total custom reservation



v) Total dedicated reservation

NOTE: ALL DATA ARE TAKEN INTO MT(METRIC TON)

9) CAPACITY OCCUPANCY DETAILS:

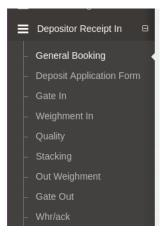


- a) Occupancy Meter show Total % Utilization of Area
- b) Click on top Write Corner to view full fledge details of

Warehouse Area.

				Space l	Jtilization	Detai	I				
EST_	WAREHOUSE										F/CD/08
Sr.No	WH Name	Total Capacity	Total Reservation	Utilization(%)	Total Constructed Area	Open Area	Hired Area	Own Area	Custom Reservation	Dedicated Reservation	Number Of Godown
51.10											

DEPOSITOR RECEIPT IN





WHM can create or Search existing depositor in "GENERAL BOOKING" at Depositor Receipt In menu bar.

Mohitwh ~	Home / Space Reservation			TEST_WAREHOUSE(Test_Warehouse)
⊒ Dashboard ⊞				
🗮 Godown Management 🖽		2	3	4
■ Space Reservation				
📕 Stack Managment 🛛 ⊞	Fill Depositor Details	pload Documents	Manage Contacts	Reservation Space
🗮 Depositor Receipt In 🛛 🗉	Existing User New User			
- General Booking				
 Deposit Application Form 	Register	Register		Register
– Gate In	AS FARMER	AS FCI		AS FERTILISER COMPANIES
 Weighment In 	Required Documents	Required Documents	^	Required Documents
– Quality	✓ ADHAR CARD	ADHAR CARD		✓ CO-OPERATIVES
 Stacking 	✓ РНОТО	✓ РНОТО		ADHAR CARD, PHOTO, SIGNATURE
 Out Weighment 	✓ SIGNATURE	✓ SIGNATURE		✓ PUBLIC SECTOR ORGANISATIONS
 Gate Out 				ADHAR CARD, PHOTO, SIGNATURE
– Whr/ack				
■ Custom Receipt In	🗘 Register	🖒 Register		ứ⁄r Register

1. FILL DEPOSITOR DETALES

- a. For Existing User
 - WHM can search Depositor name by clicking on Existing user Button

Fill Depo	sitor Details	Upload Documents	Manage Contacts	Reservation Space
Existing User New I	User			RES
bouing 1.1 of 1 itom				
Showing 1-1 of 1 item.	User Email	Phone Number	Account No Ad	dress Action
	User Email	Phone Number	Account No Ad	dress Action

- ii. Click on Next button, WHM Re-Verify OR Upload Document of Existing User
- iii. After Verifications, WHM will Manage contact for Depositor

NOTE: If the Depositor is single entity, It will be added As Head Office If Depositor Has Multiple Entity Branches, WHM Will Add Its Branched Under Branches Option



Fill Depositor Det	ails Upload Docu	ments	Manage Contacts	Reservation Space
				Back
A Head Office				
Email Id	anshuman@weexcel.in			
Contact Number	9646070011			
Address	chandigrh			

iv. According To User requirement and warehouse Type, WHM Fill details and submit Reservation space Request .

1		2			3		4
Fill Deposit	tor Details	Upload Documents	S	Mar	nage Contacts	Reserv	ation Space
RO DELHI REGION (TEST_WAREHOUSE)					Availat	rea: 2000.00 (Sq. m) ble Space: 2000.00 (S s: TEST_NEW DELH	Sq. m)
Commodity Group	Commodit	у	Open Area		Cover Area	Price (₹)	
FERTILIZER	- CALCIU	M AMMONIUM NITRATE 👻	7	\$	Cover Area	4200.00	+
					Total Amount	4200.00	

2. GENERAL BOOKING.

- a. User is required to fill Necessary details to Book Reservation space
- b. Required Document are
- c. E-challan, Challan No
- d. Declaration said to Weight ,said to contain



Notations on transport documents by which carriers give notice that they do not wish to accept responsibility for the accuracy of a shipper's declarations as to the contents, weight or quantity of a particular shipment.

e / General Booking		TEST_WAREHOUSE(Test_Warehouse)
		Back
Units/Packages/Bags *	Weight (qtl) *	Deposit Application Date *
1000	200000	2018-04-16
Stock Market Value (₹) *	Challan No	e-Challan
25000	758577	758582
Commodity Name:*	Packing Type : *	Packing Name : *
RICE	BAG	50KG -
Declaration		
SAID TO WEIGH SAID TO CONTAIN		
Note :		
1) Your representative must be present at time of Deposit		
 Actual weight/Quality will be communicated and same r Verification can done through login or through OTP 	need to be verified within 15 minutes else it will be considered as auto verified.	
of termouser can done anough regin of anough of t		
		Cancel Subr
l - CWC Warehouse © 2017-2018		Last account activity 🛛 52 mins ago 🧕

- 3. GATE In-WHM will create Gate pass to enter in Warehouse, Various details Are required from Users
 - a. Depositor Name
 - b. Gate Pass In date
 - c. Gate Pass in Time
 - d. Vehicle No:

1	2	3	4	5	6
Gate In Pass	Weighment In	Quality Examination	Stacking	Weighment Out	Gate out Pass
					🗐 Gate In History
Depositor Name :		Gatepass In Date *		Gatepass In Time *	
trtgtregtr		2018-04-16		16:05	
Gatepass In Gateno * Gate	No.1 -	Mode Of Transport * TRUCK	-	Vehicleno * pb-0A-7444	
5 • •					



4. Weighment In

- a. Once Gate In Pass Has been created, WHM will Search token No which will Be vehicle no of user which was created during Gate in step
- b. All details of User/Driver would be viewed in Gridview

Weighment					Weighment Receipts
1	2	3	4	5	6
Gate In Pass	Weighment In	Quality Examination	Stacking	Weighment Out	Gate out Pass
Token No. :					
pb11/0004		Search			
Warehouse Name :		Commodity Type :		Commodity Name :	
TEST_WAREHOUSE		NON-FUMIGABLE		RICE	
Name of Depositor :		Truck No. :		Name of Driver :	
trtgtregtr		pb11		anshuman	
Weighment Date *:		Weighment Time *:		Weighbridge Owner Type *:	
2018-04-16		16:17		OWN	Ŧ
Packing		Captured Weight (QTL) *:		Capture Weight	
BAG		1000		- say of a ranger	

c. WHM would Capture the Weighment of vehicle on Weighbridge



nent		Weighment Receipt	s
1 2 Gate In Pass Weighment In	Capture Weight ×	5 6 Weighment Out Gate out Pass	
No.: 1/0004	Close		
iouse Name :	Commodity Type :	Commodity Name :	
T_WAREHOUSE	NON-FUMIGABLE	RICE	
of Depositor :	Truck No. :	Name of Driver :	
regtr	pb11	anshuman	
ment Date *:	Weighment Time *:	Weighbridge Owner Type *:	
8-04-16	16:17	OWN 🔻	
19 5	Captured Weight (QTL) *:	Capture Weight	

5. Quality Examination

- a. WHM would Search Token No of Particular user
- b. All Necessary details will be Viewed on Gridview
- c. WHM would submit Report given According to Given data Table



uality Examination					I Verify Quality Test
1	2	3	4	5	6
Gate In Pass	Weighment In	Quality Examination	Stacking	Weighment Out	Gate out Pass
ken No.					
b11/0004	•	Search			
Depositor Name		Commodity Group			
trtgtregtr		FOOD GRAIN		Ŧ	
Commodity Name		Date * 2018-04-16		CSP DOC	
Report I	For Food Grain Table				
S.No	Refraction (%)				
1	RED GRAINS(%) *		3		
2	DISCOLOURED(%) *		3		
3	TOTAL BROKEN(%) *		25		
4	CHALKY(%) *		5		
5	MOISTURE(%) *		15		
6	DAMAGED / SLIGHTLY C	GRAIN(%) *	3		
7	DISCOLOURED GRAIN(%) *	3		
8	ADMIXTURE(%) *		6		
9	DEHUSKED(%) *		13		

6. Stacking Management:

- a. WHM will Allocate Stack to User
 - i. If user token No is not found, WHM is advised to Space Allocate First at stack Management Menu



	Godown Management Space Reservation	•	· · · · · · · · · · · · · · · · · · ·	arehouse Type :	Requested Area :		Add Stack
ŀ	Space Request List		ANSHUMAN GE	ENERAL - AREA	7.00 (sq.mtr)		
╞	Reservation Request		Date :				
╞	Request Cancel		2018-04-23				
ŀ	Space Reneval Request						
≡	Stack Managment	æ	Godown No*	Comp	artment No*		Stack Type
≡	Custom Receipt In	æ	TEST_GODOWN-2	▼ TES	T_COMPARTMENT-2	•	Full Stack -
≡	Depositor Receipt In	Œ	Main Stack No*	Comm	odity Type*		Commodity*
≡	Custom Issue In	æ	TEST_WAREHOUSE TEST_COMPART	MEI - FEF	TILIZER	•	CALCIUM AMMONIUM NITRATE

b. WHM will fill Details OR Add Stack according to User requirement

Gate In Pass	Weighment In	Quality Examination	Stacking	Weighment	Out Gate out P
oken No.					
KUNAL/0009	•	Search			
Commodity	Variety		Packing		Packing type
RICE	PAR BC RICE	DILED S.F. RICE & FINE	50KG		BAG
			Date		
			2018-04-23		CSP Doc
Ordere Not					
Godown No* Select Godown		tment No* ct Compartment No	Stack type Select Stack Type	•	Main Stack No*
Bags/Units*	Weight(in Quintal)*	Add More		

7. Weighment Out-

- a. WHM will fill All required Details of User while checking out
 - i. Tare weight
 - ii. Empty Bags Weight
- b. WHM can take Printout of Receipt By Clicking On Weighment

Out Receipt

Weighment Out Receipts



Weighment Out					Weighment Out Receipts
1	2	3	4	5	6
Gate In Pass	Weighment In	Quality Examination	Stacking	Weighment Out	Gate out Pass
Token No. : pb11/0004		Search			
Warehouse Name :	•	Commodity Type :		Commodity Name :	
TEST_WAREHOUSE		NON-FUMIGABLE		RICE	
Name of Depositor :		Truck No. :		Name of Driver :	
trtgtregtr		pb11		anshuman	
Tare Weight (qtls) *:		Empty Bags Weight (qtls):	٠	Gross Weight (qtls): 1000.00	
Net Weight (qtls): 800.00					_
					Submit

- 8. GATE OUT
 - a. WHM will Create Gate Out Pass for User Vehicle
 - b. WHM Will fill required Details of User/driver vehicle
 - i. Time
 - ii. Truck Type:Loaded Or Empty
 - iii. Name of Driver
 - iv. GateOut Number



1	2	3	-4-	5	
Gate In Pass	Weighment In	Quality Examination	Stacking	Weighment Out	Gate out Pass
Token No. *:					
		Search			
PB-1902/0003	•	Search			
PB-1902/0003 Gate Out Date *:	•	Gate Out Time *:		Gate Out Number *:	
	•			Gate Out Number *: Gate No.1	•
Gate Out Date *:	•	Gate Out Time *:			•
Gate Out Date *: 2018-04-21	• •	Gate Out Time *: 18:36		Gate No.1	•
Gate Out Date *: 2018-04-21 Out Truck Type. *:		Gate Out Time *: 18:36 Vehicle No :		Gate No.1 Name of Driver :	•

9. WHR/ACK

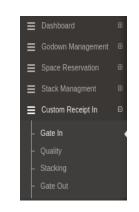
- a. WHM can Check Status Of WHM receipt
 - i. In case of Government Employee or company- Acknowledge is Sent
 - ii. In case of Private company WH Receipt is sent

Date		Status			
2018-04	4-23	PENDING	•	Search	
		PENDING			
/HR Lis	st	DONE			
	51				
S.No	Depositor Name	Commodity Name	Quantity	Weight (Qtl)	Action

Custom Receipt In:



- 1) Menu Bar:
 - a) This menu option is used to manage Sub-menu of the home page.
 - b) Menu type dropdown is used for specify whether this menu is clickable or non –clickable.
 - c) Menu bar contains various list which can be Viewed by WHR.
 - i) Gate-In
 - ii) Quality
 - iii) Stacking
 - iv) Gate-Out



2) FILL DEPOSITOR DETALES

- a) For Existing User
 - WHM can search Depositor name by clicking on Existing user Button
 - ii) No documents Verification req, Once Verified.
 - iii) WHM will Choose WareHouse Type as CUSTOM at space Reservation



Fill Depositor Details	Upload Documents	Manage Contacts	Reservation Space
elect Warehouse type*		Commodity Group*	
CUSTOM	•	FOOD PRODUCT	
Select Warehouse type			
GENERAL			
CUSTOM			
TEMPRATURE CONTROL		Contact Per	rson
DEDICATED		ANSHUM	AN(HO)

- b) Click On Next Button. All Necessary details will be showed in gridView
 - i) WHM is Required to Fill All Necessary Details
 - (1) License No:
 - (2) Open Area required

1-		2	3	4
Fill Depositor D	Details Uplo	oad Documents	Manage Contacts	Reservation Space
epositor name*	License no.*			
ANSHUMAN	License No			
	ON (TEST WAREHOU	SE)		ea: 2000.00 (Sq. m)
RO DELHI REGIO	ON (TEST_WAREHOU	SE)	Available	ea: 2000.00 (Sq. m) e Space: 2000.00 (Sq. m) : TEST_NEW DELHI
	ON (TEST_WAREHOU	SE) Open Area	Available	e Space: 2000.00 (Sq. m)
ommodity Group			Available Address	e Space: 2000.00 (Sq. m) : TEST_NEW DELHI

(3) Cover Area Required



ii) Payable Amount will Be generated with respect to area/spaceRequired



3) Gate-In

a) After Allocating Space Reservation and Create DAF, GATE-IN token no

	1	2	3	4
	Gate In Pass	Quality Examination	Stacking	Gate out Pass
	-04-24	QSearch		Gate in Histo
2018		QSearch Deposit Account No.	Commodity	Cate in Histo Date Action
2018 wing 1 -1	-04-24		Commodity	

will Be Generated.

- b) WHM will Search token No for Particular User for given date
 - i) WHM will Fill Required Details For Gate In Pass,



(1) Gate N	0		
(2) Mode	Of transport		
(3) Time			
(4) Vehicle	e no		
(5) Driver	Name		
Gate In			
1		3	
Gate In Pass	Quality Examination	Stacking	Gate out Pass
			Gate In History
Depositor Name :	Gatepass In Date *	Gatepass In Time	•
ANSHUMAN	2018-04-24	16:48	
Gate No. Choose One	Mode Of Transport Choose One	vehicle No. *	
Driver Name *			

- 4) Quality Examination:
 - a) WHM will Examined Quality of Product,
 - i) WHM would Search Token No of Particular user
 - ii) All Necessary details will be Viewed on Gridview
 - iii) WHM would submit Report According to Given data Into Table



Quality Examination					IVerify Quality Test
1	2	3	4	5	6
Gate In Pass	Weighment In	Quality Examination	Stacking	Weighment Out	Gate out Pass
oken No.					
pb11/0004	•	Search			
Depositor Name		Commodity Group			
trtgtregtr		FOOD GRAIN		Ŧ	
Commodity Name		Date *		CSP DOC	

- b) If User Declare-"SAID TO CONTAIN" during space reservation request, then No quality is examined.
- c) Any error/discrepancy come WHM is Not responsible for Quality
- 5) Stacking
 - a) WHM will Allocate Stack to User

ng Gale out Pa

- b) If user token No is not found , WHM is advised to Space Allocate First at stack Management Menu
- c) WHM will allocate Stack to User according to User Requirement Area
 - i) Godown No:



- ii) Stack Type:
- iii) Main Stack No:
- iv) Weight:

k Details							
1	2	2 3		3		4	
Gate In Pass	Quality Examination	n	Stacking		Gate out Pass		
ken No.							
bb11/0001	▼ Search						
Commodity	Date	CSP Doc					
BONE MEAL STEAMED	2018-04-24	CSP DOL					
Sodown No*	Compartment No*	Stack type			Main Stack No*		
	Compartment No*	Stack type Full Stack		•	Main Stack No* 8R-1		
Sodown No* 8 Sags/Units*			•	¥			

- 6) Gate out:
 - a) WHM will Create Gate Out Pass for User Vehicle
 - b) WHM Will fill required Details of User/driver vehicle
 - i) Time
 - ii) Truck Type:Loaded Or Empty
 - iii) Name of Driver
 - iv) GateOut Number
 - c) Click on save Button to Proceed next.

1	2	3	4
Gate In Pass	Quality Examination	Stacking	Gate out Pass
Token No. *: pb11/0001	- Search		
Gate Out Date *:	Gate Out Time *:	Gate Out Number *:	
2018-04-24	15:20	Gate No.1	
Out Truck Type. *:	Vehicle No :	Name of Driver :	
EMPTY -	pb11	BATRA	



d)	Click on g	ate Out receip	t to Take Print.		
	ŵ	कॅन्द्रीय वेअरहाउस/Cen	केन्स्रीय भंजारण निगम Central Warehousing Corporation TEST_NEW DELHI tral Warehouse: TEST_WAREHOUSE नेद पाप / Gate Pass	दत्तावेज़ सं : F/CD/18 Document No : एफ/सी डी/16	
क्र.सं/Sr no.: pb1:					-
	वाहन नंबर Vehicle No		: pb11		
	जमाकर्ता का नाम Depositor Name		: ANSHUMAN		
	गोवाम नं Godown No		:		
	डिलिवरी आदेश दिनांक Gate In Date		: 24/04/2018 15:08		
	डिलिवरी आदेश दिनांक Gate Out Date		: 24/04/2018 15:08		
	डी.ए.एफ संख्या DAF Number		: 2018/000044		
जमाकर्ता के हस्ताक्षर या अधिकृत एजेंट या चालक					शम के एरभारी / ायक के हरुलाक्षर
Signature of Depositor or Authorized Agent or E	Driver			Signature of Godow Go	vn Incharge/ odown Asstt.



1) Receipt Transaction



ate			Depositor Name [*]			Commodity			
07/30/2018			FCI (228768) 👻			RICE			
tv [*]			Packing				Packing Type		
NON BASMATI			BAG			50 KG			
			Curde ¹				Classification		
A T		•	Grade [*]			Heavy			
ompartment No St	tack Name [*]	Bags [*]		Wt.(Qtls)			Moisture	Action	
1B 🔻	18-2 🔺	2		2			0.02	Add M	ore
et Rate Of Goods At The Time	Of Deposite (퀵) [*]				Total Value	Df Goods (₹) [*]			
Rate Per Packages				Total Value Of Packages (캭)					
					30.00				
Of Storage/Other Charges ₹ *	4.30	Goods Are A	ccepted For Storage From *	dd/mm/yyyy		io • dd/mm/yyyy			
								RESET	Submit

2) Issue transaction